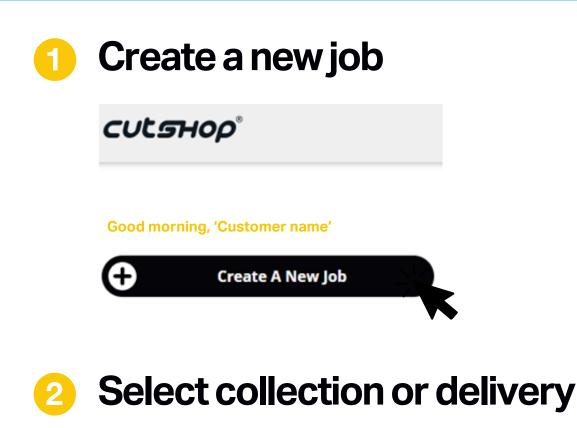
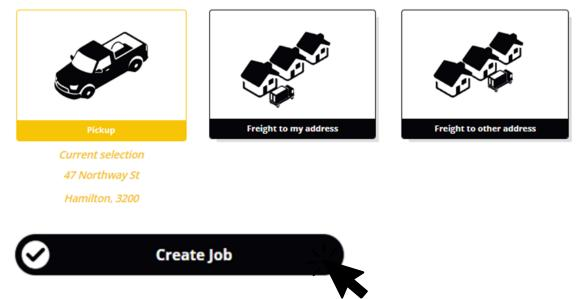
Quick Start

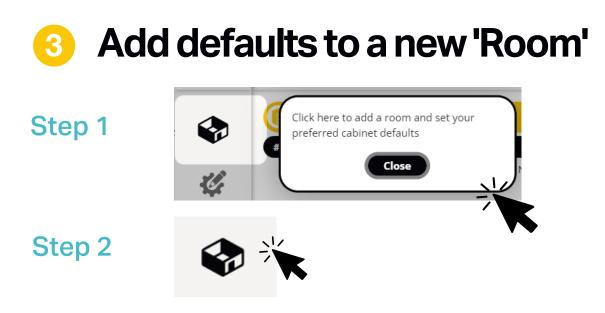


A get-you-started guide to ordering your cut-to-size cabinetry online.



How would you like to receive your order?





Add and name your room

Colour and hardware choices are set by room, update these defaults to your preference.

		New Room
Name: *	Kitchen	
Description:		
beschption.		

Step 4 The fun part, select your interior & exterior colours!

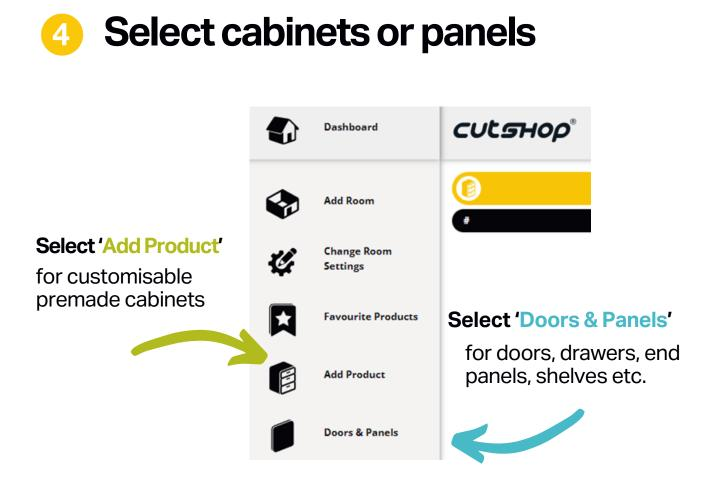
Selections	Supply Exterior Colour Defaults Selections			se Colour ections	Product Size Defaults	Gap Size Defaults
	Door	mm Melteca Naturale MDF	٩	Edge 1mm Snowe	drift Melteca Standard	٩
you'd like to or us to cut a	Edge Materials : Supply you	drift - 18mm Melteca <i>Naturale</i> M 1mm Snowdrift Melteca <i>Standar</i> Ir OWN board		Use th	ne Advance	Advanced Editor
ט מש נט כענ ס	0	" "		visual	ly select a col	our.

Save Room

Step 5

Step 3

See the 'HowTo' below to set the more advanced items





Submit the job

We'll check it out for any anomalies and send you the information for payment, after this point – no changes can be made.

Your work is done, we'll be in touch with an expected completion date!



How To

Update the default settings.



Add and name your room

Colour and hardware choices are set by room. Add and name your room to update these defaults to your preference.

	New Room
Name: *	Room 2
Description:	



Hardware selections

Use the dropdown boxes to update your hardware preferences.

Hardware Selections	Supply Defaults	Exterior Colour Selections	Carcase Colour Selections	Product Size Defaults	Gap Size Defaults	
Select	your default hinge style	• Ø Blum In	serta Soft Close 🗸 🗸	2	AN AN	
Select	your default drawer sty	Alto 35 Blum A	n Double Wall 40kg			
	your default cabinet top abinets): *	Blum M Blum M Blum T	Maro Oskg Metabox Soft Close Movento For Wood ipon Antaro 30Kg ipon Antaro 65Kg			

Update default settings | Pg 1

Supply defaults 3 Configure how would you like to receive the job. componentry Includes carcasses screwed Individual packed flat and loaded onto a together, hardware and doors affixed. Does not include pallet or similar which is Select Assembled installation or applied panel wrapped in plastic film. and toe-kicks being attached. If you'd prefer to receive your cabinets assembled instead of flat pack. Assembled Flat Pack Includes the supply of hinges Supply of cut, edged and and drawers applicable to the drilled panels only. Inclusive Select Drill Panels Only products selected. Includes of screws to assemble screws and shelf studs. cabinets. If you'd prefer to source your own hardware instead of being supplied. Supply Hardware Adjustable from 90mm to 180mm Select Adjustable Legs We recommend you keep Adjustable Legs selected,

unless you're a professional.

4



The fun part, select your interior & exterior colours!

Adjustable Legs

Hardware Selections	Supply Defaults			se Colour ections	Product Size Defaults	Gap Size Defaults
	<mark>Material</mark> Snowdrift - 1	8mm Melteca Naturale MDF	Q	Edge	rift Melteca Standard	٩
	Flat Panel		Q			
						Advanced Editor
o supply	your own b	oard for us to		Use	the Advance	ed Editor to

If you'd li cut and edge - no problem! Type "customer supply" into the material box.

visually select a colour.



Update default settings | Pg 3